### **Middlesex-London Respiratory Surveillance Report**

Last updated: 2024-01-30 12:00 PM

The data in this dashboard represent a snapshot in time and are subject to change as public health investigations into reported cases continue, and as ongoing data quality updates are undertaken, such as correcting for missing or overcounted cases and deaths. The number of cases reported on any given day may change as cases may be referred between jurisdictions or, following further investigation, individuals may no longer meet the case definition. The data shown here may differ from other sources as data may be extracted at different times. The dashboard will be updated every Tuesday at 12:00 PM, unless otherwise noted.

If you have questions about accessibility or require content in an alternative format, please contact accessibility@mlhu.on.ca.

Other respiratory viruses **Respiratory summary COVID-19 cases** Influenza cases **COVID-19 vaccination Technical notes Wastewater surveillance Institutional outbreaks** 

## **Respiratory Transmission Risk Assessment**

### Middlesex-London region is in a High Risk Period for Respiratory Illness

Indicator	Status
1. New respiratory outbreaks in health care facilities	Medium
2. Respiratory hospitalizations	Low
3a. % positivity for COVID-19	Medium
3b. % positivity for influenza	Low
4. Wastewater surveillance trend of COVID-19	Very high

**COVID-19 Summary** 

COVID 10 January					
<u>Local</u> metrics	Week 04 (Jan 21 - Jan 27, 2024)	Season to date (Aug 27, 2023 - Jan 27, 2024)	Trend (compared to previous week)		
Laboratory-confirmed cases	48	2,445	Decreased		
Deaths	0	41	Decreased		
Active outbreaks	As of the end of Jan 29, 2024:	4	Decreased		
Local test positivity	Percent of tests positive: <b>10.5%</b> Positivity level: <b>Moderate</b>		Decreased		
<u>Provincial</u> metrics		Week 03 (Jan 14 - Jan 20, 2024)			
Provincial weekly indicator change			Lower		

**Influenza Summary** 

<u>Local</u> metrics	Week 04 (Jan 21 - Jan 27, 2024)	Season to date (Aug 27, 2023 - Jan 27, 2024)	Trend (compared to previous week)
Laboratory-confirmed cases	50	449	Increased
Influenza sub-types	Influenza A: 48	Influenza A: 424	Increased
	Influenza B: 2	Influenza B: 25	Same
Deaths	2	3	Increased
Active outbreaks	As of the end of Jan 29, 2024:	1	Decreased
<u>Provincial</u> metrics	Week 03 (Jan 14 - Jan 20, 2024)		
Local influenza activity level	Activity level: <b>Localized</b>		
Provincial test positivity	Percent of tests positive: 9.2% Positivity level: <b>Low</b>		
Provincial weekly indicator change			Similar

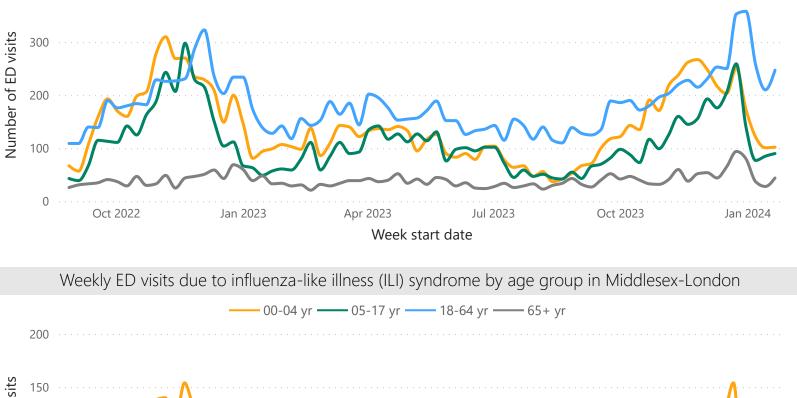
#### department (ED) visit records for approximately 95% of acute care hospitals in Ontario. Classifying algorithms are used to categorize each ED visit record into clinical syndromes according to information about the main reason for the visit listed in

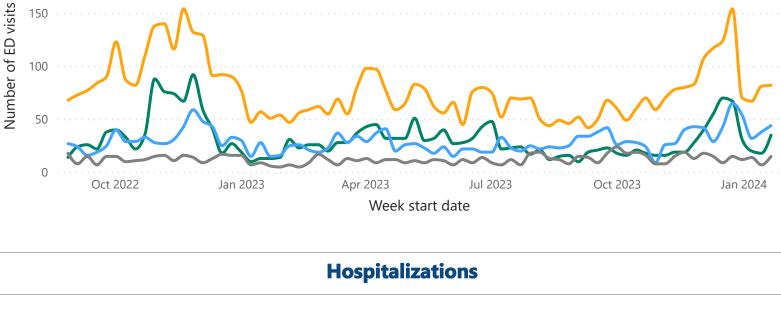
the record. Respiratory-related syndrome and influenza-like illness visits to Middlesex-London region hospitals (regardless of

Data are from the Acute Care Enhanced Surveillance (ACES). ACES provides near real-time surveillance of emergency

**Clinical Syndromic Surveillance** 

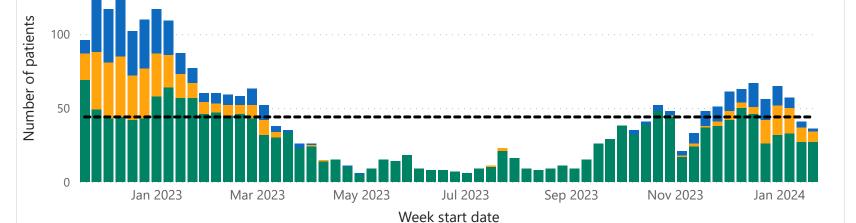
the client's health unit of residence) are shown below. For more details about each syndrome, please refer to the Technical Notes. Weekly ED visits due to respiratory syndrome by age group in Middlesex-London **-** 05-17 yr **-**<del>-</del> 18-64 yr **-**





# ■ COVID-19 patients ■ Influenza patients ■ RSV patients ■ - - Historical average

Weekly average number of confirmed COVID-19, influenza and RSV patients in hospital, Middlesex-London



## **Provincial and national reports:**

400

The latest Ontario Respiratory Virus Tool, issued by PHO, is available at: Ontario Respiratory Virus Tool. The latest Flu Watch report, issued by the Public Health Agency of Canada (PHAC), is available at: Weekly influenza reports.

Emergency department visits due to respiratory syndrome, is available at: Viral Respiratory Mapper.



www.healthunit.com