Middlesex-London Respiratory Surveillance Report

The data in this dashboard represent a snapshot in time and are subject to change as public health investigations into reported cases continue, and as ongoing data quality updates are undertaken, such as correcting for missing or overcounted cases and deaths. The number of cases reported on any given day may change as cases may be referred between jurisdictions or, following further investigation, individuals may no longer meet the case definition. The data shown here may differ from other sources as data may be extracted at different times. The dashboard will be updated every Tuesday at 12:00 PM, unless otherwise noted.

If you have questions about accessibility or require content in an alternative format, please contact accessibility@mlhu.on.ca.

Respiratory summary	COVID-19 cases	Influenza cases	Other respiratory viruses
Wastewater surveillance	Institutional outbreaks	COVID-19 vaccination	Technical notes

Respiratory Transmission Risk Assessment

Middlesex-London region is in a High Risk Period for Respiratory Illness

Indicator	Status
1. New respiratory outbreaks in health care facilities	Medium
2. Respiratory hospitalizations	Low
3a. % positivity for COVID-19	Medium
3b. % positivity for influenza	Low
4. Wastewater surveillance trend of COVID-19	High

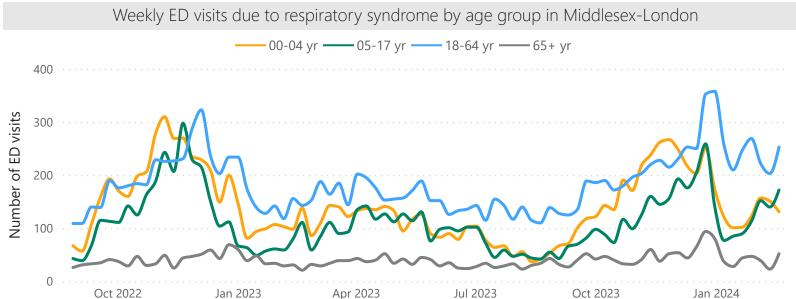
COVID-19 Summary

<u>Local</u> metrics	Week 08 (Feb 18 - Feb 24, 2024)	Season to date (Aug 27, 2023 - Feb 24, 2024)	Trend (compared to previous week)
Laboratory-confirmed cases	39	2,610	Similar
Deaths	0	45	Same
Active outbreaks	As of the end of Feb 26, 2024:	6	Increased
Local test positivity	Percent of tests positive: 10.2% Positivity level: Moderate		Increased
Provincial metrics	Week 07 (Feb 11 - Feb 17, 2024)		
Provincial weekly			

Influenza Summary					
<u>Local</u> metrics	Week 08 (Feb 18 - Feb 24, 2024)	Season to date (Aug 27, 2023 - Feb 24, 2024)	Trend (compared to previous week)		
Laboratory-confirmed cases	33	627	Same		
Influenza sub-types	Influenza A: 17 Influenza B: 16 Influenza A and B: 0	Influenza A: 571 Influenza B: 55 Influenza A and B: 1	Decreased Increased Same		
Deaths	0	9	Decreased		
Active outbreaks	As of the end of Feb 26, 2024:	0	Same		
Provincial metrics	Week 07 (Feb 11 - Feb 17, 2024)				
Local influenza activity level	Activity level: Localized				
Provincial test positivity	Percent of tests positive: 8.6% Positivity level: Low				
Provincial weekly indicator change			Similar		

Clinical Syndromic Surveillance

Data are from the Acute Care Enhanced Surveillance (ACES). ACES provides near real-time surveillance of emergency department (ED) visit records for approximately 95% of acute care hospitals in Ontario. Classifying algorithms are used to categorize each ED visit record into clinical syndromes according to information about the main reason for the visit listed in the record. Respiratory-related syndrome and influenza-like illness visits to Middlesex-London region hospitals (regardless of the client's health unit of residence) are shown below. For more details about each syndrome, please refer to the Technical Notes.

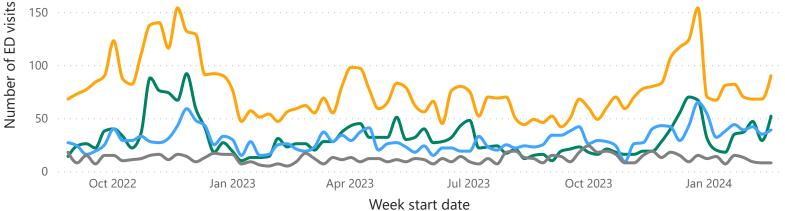




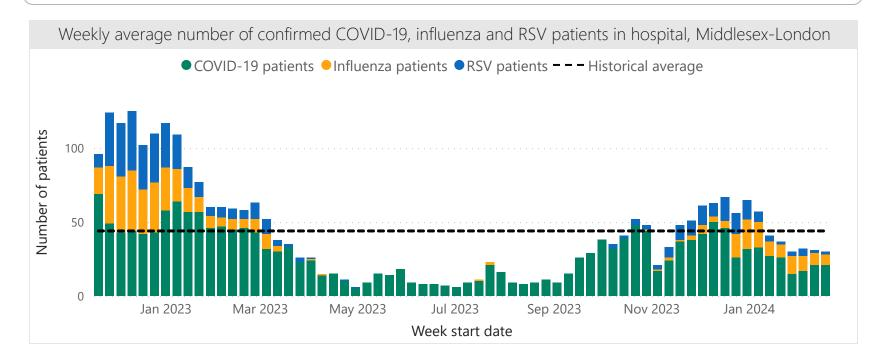
Weekly ED visits due to influenza-like illness (ILI) syndrome by age group in Middlesex-London







Hospitalizations



Provincial and national reports:

200

150

The latest Ontario Respiratory Virus Tool, issued by PHO, is available at: Ontario Respiratory Virus Tool. The latest Flu Watch report, issued by the Public Health Agency of Canada (PHAC), is available at: Weekly influenza reports. Emergency department visits due to respiratory syndrome, is available at: Viral Respiratory Mapper.

